Pittsfield Police Department CityStat

August 2021

Produced by the Crime Analysis Unit



Total Group A Crime

	<u>4 Weeks</u>				<u>Ye</u>	ear to Dat	<u>5 Year</u>			
	Jul-2021	Aug-2021	% Change		2020	2021	% Change		Average	% Change
Total Crimes Against Person	71	56	-21%		674	391	-42%		100	-44%
Total Crimes Against Property	135	104	-23%		946	535	-43%		205	-49%
Total Crimes Against Society	28	12	-57%		119	114	-4%		25	-52%
Total Group A Crime	234	172	-26%		1739	1040	-40%		330	-48%

Crimes Against Person

		Ye	a <mark>r to D</mark> a	<u>te</u>	1	<u>5 Year</u>			
	Jul-2021	Aug-2021	% Change	2020	2021	% Change		Average	% Change
Murder/ Nonnegligent Manslaughter	0	0	In Calc	0	1	In Calc		0	In Calc
Negligent Manslaughter	0	0	In Calc	0	0	In Calc		0	In Calc
Human Trafficking	0	0	In Calc	0	0	In Calc		0	In Calc
Kidnapping/ Abduction	0	0	In Calc	2	2	0%		1	-100%
Rape	2	4	100%	17	25	47%		4	0%
Fondling	0	0	In Calc	7	2	-71%		1	-100%
Consensual Sex Offenses	4	2	-50%	4	15	275%		1	100%
Aggravated Assault	41	21	-49%	221	182	-18%		31	-32%
Simple Assault	11	20	<mark>82</mark> %	329	112	-66%		50	-60%
Intimidation	13	9	-31%	94	52	-45%		12	-25%
Total Crimes Against Person	71	56	-21%	674	391	-42%		100	-44%

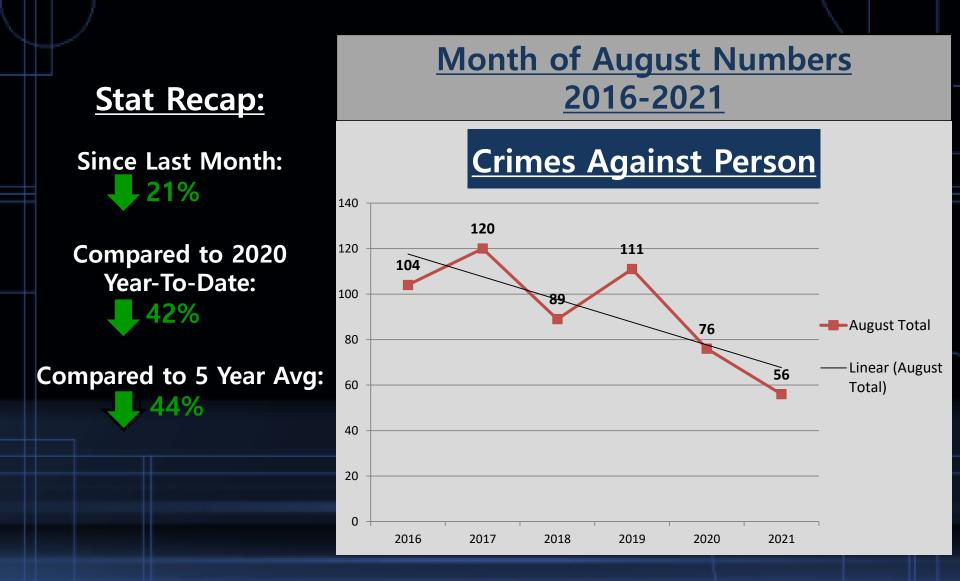
Crimes Against Property

	<u>4 Week</u>				Year to Date					<u>5 Year</u>
	Jul-2021	Aug-2021	% Change		2020	2021	% Change		Average	% Change
Arson	1	2	100%		4	4	0%		1	100%
Bribery	0	1	In Calc		0	1	In Calc		0	In Calc
Burglary (B&E)	37	29	-22%		180	119	-34%		52	-44%
Counterfeiting/Forgery	1	1	0%		24	9	-63%		9	-89 %
Vandalism	36	32	-11%		310	159	-49 %		45	-29 %
Embezzlement	0	0	In Calc		3	1	-67 %		1	-100%
Extortion/Blackmail	0	0	In Calc		0	0	In Calc		0	In Calc
Fraud Offenses	11	11	0%		123	59	-52%		23	-51%
Robbery	4	3	-25%		25	23	-8%		3	-12%
Larceny (Total)	40	21	-48%		231	134	-42%		62	-66%
Theft from Building	4	2	-50%		37	6	-84 %		11	-81%
Theft from Motor Vehicle	9	3	-67%		31	17	-45%		11	-73%
Theft from Person	1	0	-100%		13	0	-100%	1	2	-100%
Shoplifting	6	2	-67%		46	36	-22%	1	12	-83%
Larceny- Miscellaneous	20	14	-30%		104	75	-28 %		26	-46%
Motor Vehicle Theft	5	4	- 20 %		37	20	-46%		5	-23%
Stolen Property Offenses	0	0	In Calc		9	6	-33%		4	-100%
Total Crimes Against Property	135	104	-23%		946	535	-43%		205	-49%

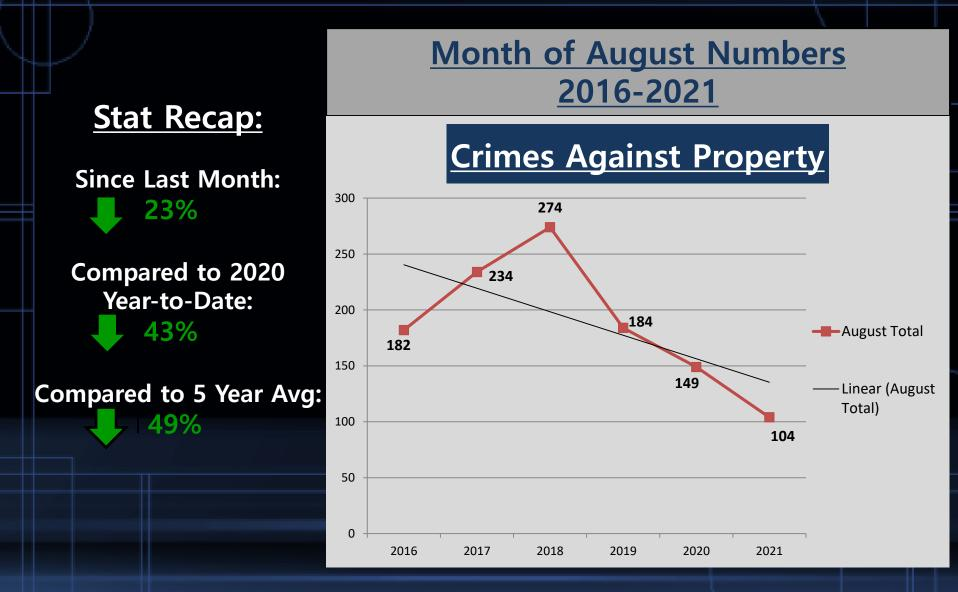
Crimes Against Society

	<u>4 Week</u>			<u>Year to Date</u>				<u>5 Year</u>		
	Jul-2021	Aug-2021	% Change	2020	2021	% Change		Average	% Change	
Animal Cruelty	0	0	In Calc	2	1	-50%		0	In Calc	
Drug/Narcotic Offenses	15	6	-60%	74	63	-15%		14	-58%	
Gambling Offenses	0	0	In Calc	0	0	In Calc		0	In Calc	
Prostitution Offenses	0	0	In Calc	0	0	In Calc		0	In Calc	
Weapon Law Violations	13	6	-54%	43	50	16%		10	-42%	
Total Crimes Against Society	28	12	-57%	119	114	-4%		25	-52%	

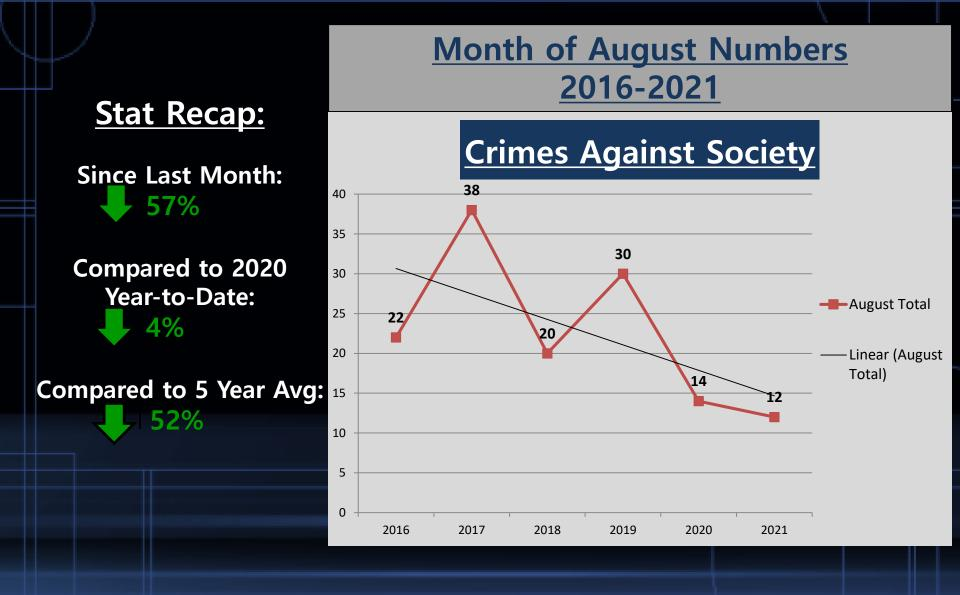
A Closer Look: Crimes Against Person with Trendline



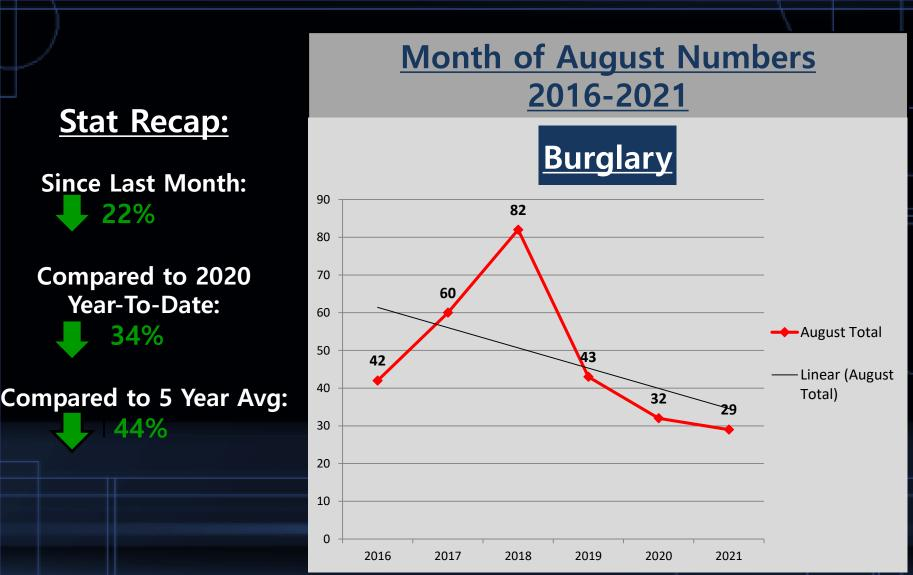
A Closer Look: Crimes Against Property with Trendline



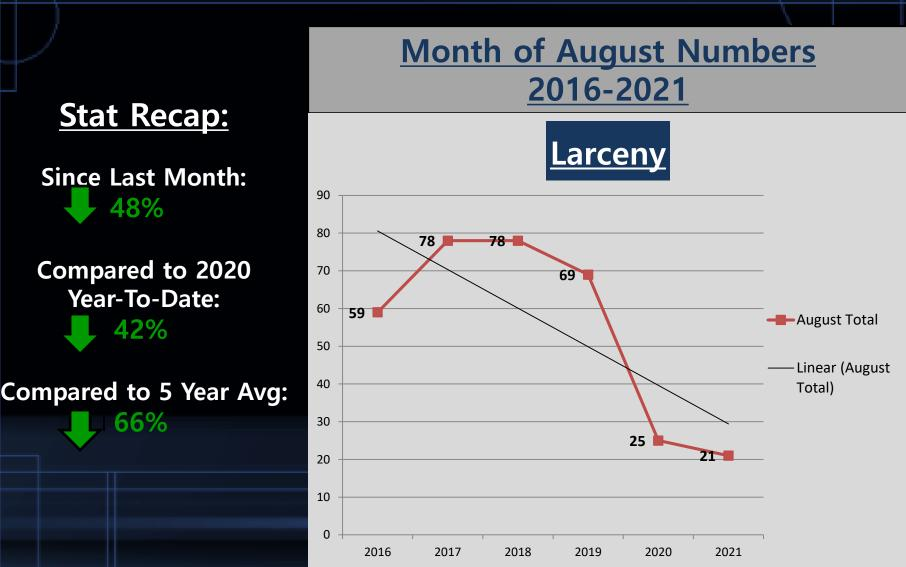
A Closer Look: Crimes Against Society with Trendline



A Closer Look: Burglary with Trendline



A Closer Look: Larceny with Trendline



A Closer Look: Aggravated Assault with Trendline

