# Pittsfield Police Department CityStat

# February 2021

Produced by the Crime Analysis Unit



# **Total Group A Crime**

	<u>4 Weeks</u>				<u>Ye</u>	ear to Dat	<u>5 Year</u>			
	Jan-2021	Feb-2021	% Change		2020	2021	% Change		Average	% Change
Total Crimes Against Person	34	75	121%		193	61	-68%		83	-10%
Total Crimes Against Property	53	96	<mark>81</mark> %		217	116	-47%		119	-19%
Total Crimes Against Society	13	16	23%		36	32	-11%		17	-6%
Total Group A Crime	100	187	<b>87</b> %		446	209	-53%		219	-15%

## **Crimes Against Person**

		<u>Year to Date</u>				<u>5 Year</u>			
	Jan-2021	Feb-2021	% Change	2020	2021	% Change		Average	% Change
Murder/ Nonnegligent Manslaughter	0	0	In Calc	0	0	In Calc		0	In Calc
Negligent Manslaughter	0	0	In Calc	0	0	In Calc		0	In Calc
Human Trafficking	0	0	In Calc	0	0	In Calc		0	In Calc
Kidnapping/ Abduction	0	0	In Calc	0	1	In Calc		0	In Calc
Rape	6	2	-67%	5	8	60%		3	-33%
Fondling	0	2	In Calc	6	0	-100%		2	0%
Consensual Sex Offenses	1	2	100%	2	4	100%		1	100%
Aggravated Assault	16	20	25%	49	23	-53%		20	0%
Simple Assault	8	35	338%	104	18	-83%		44	- <b>20</b> %
Intimidation	3	14	367%	27	7	-74%		12	17%
Total Crimes Against Person	34	75	121%	193	61	-68%		83	-10%

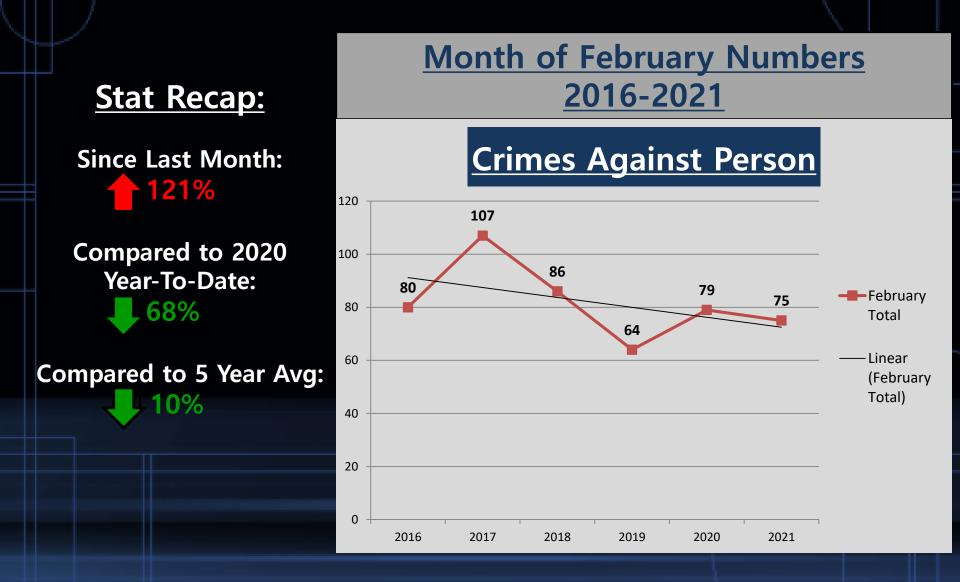
## **Crimes Against Property**

		<u>4 Week</u>			<u>Year to Date</u>					
	Jan-2021	Feb-2021	% Change		2020	2021	% Change		Average	% Change
Arson	0	0	In Calc		0	0	In Calc		0	In Calc
Bribery	0	0	In Calc		0	0	In Calc		0	In Calc
Burglary (B&E)	11	25	127%		43	23	-47%		25	0%
<b>Counterfeiting/Forgery</b>	1	4	300%		8	1	-88%		8	-50%
Vandalism	13	14	<b>8</b> %		46	26	-43%		23	-39%
Embezzlement	0	1	In Calc		2	1	-50%		0	In Calc
Extortion/Blackmail	0	0	In Calc		0	0	In Calc		0	In Calc
Fraud Offenses	5	16	220%		39	19	-51%		11	<b>45%</b>
Robbery	10	1	<b>-90</b> %		3	13	333%		3	-67%
Larceny (Total)	12	33	175%		68	29	-57%		45	-27%
Theft from Building	2	7	250%		11	2	-82%		7	0%
Theft from Motor Vehicle	1	10	900%		14	3	- <b>79</b> %		8	25%
Theft from Person	0	1	In Calc		6	0	-100%		2	-50%
Shoplifting	4	2	-50%		8	13	63%		10	-80%
Larceny- Miscellaneous	5	13	160%		29	11	-62%		18	-28%
Motor Vehicle Theft	1	1	0%		5	3	-40%		2	-50%
Stolen Property Offenses	0	1	In Calc		3	1	-67%		2	-50%
Total Crimes Against Property	53	96	81%		217	116	-47%		119	-19%

## **Crimes Against Society**

	<u>4 Week</u>			<u>Year to Date</u>				<u>5 Year</u>		
	Jan-2021	Feb-2021	% Change	2020	2021	% Change		Average	% Change	
Animal Cruelty	1	0	-100%	0	1	In Calc		0	In Calc	
Drug/Narcotic Offenses	3	13	333%	33	15	-55%		11	18%	
Gambling Offenses	0	0	In Calc	0	0	In Calc		0	In Calc	
Prostitution Offenses	0	0	In Calc	0	0	In Calc		0	In Calc	
Weapon Law Violations	9	3	-67%	3	16	433%		6	-50%	
Total Crimes Against Society	13	16	23%	36	32	-11%		17	-6%	

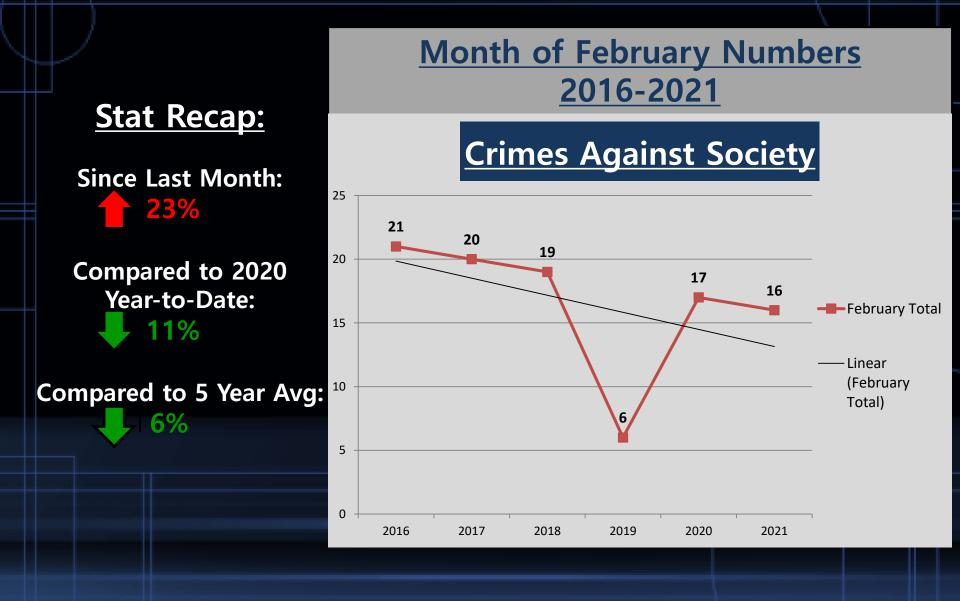
#### A Closer Look: Crimes Against Person with Trendline



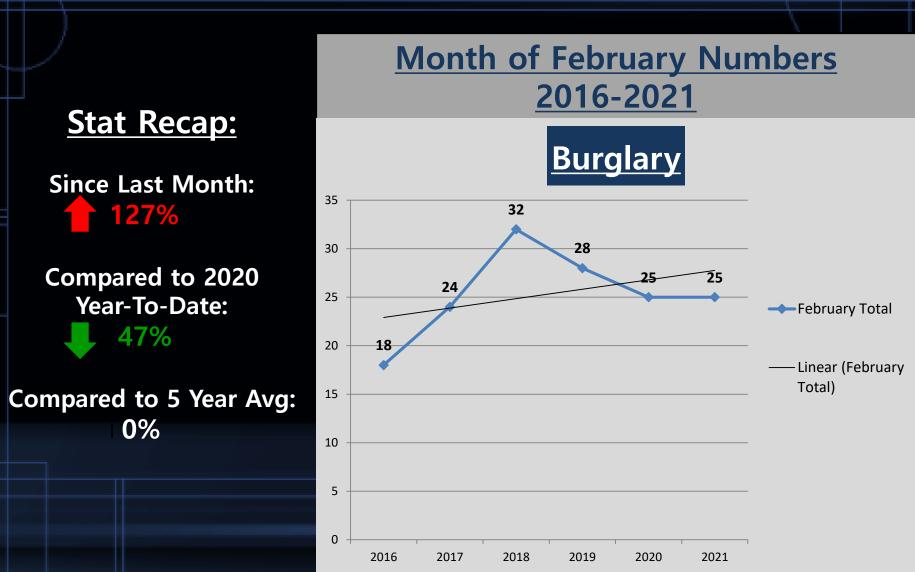
### A Closer Look: Crimes Against Property with Trendline



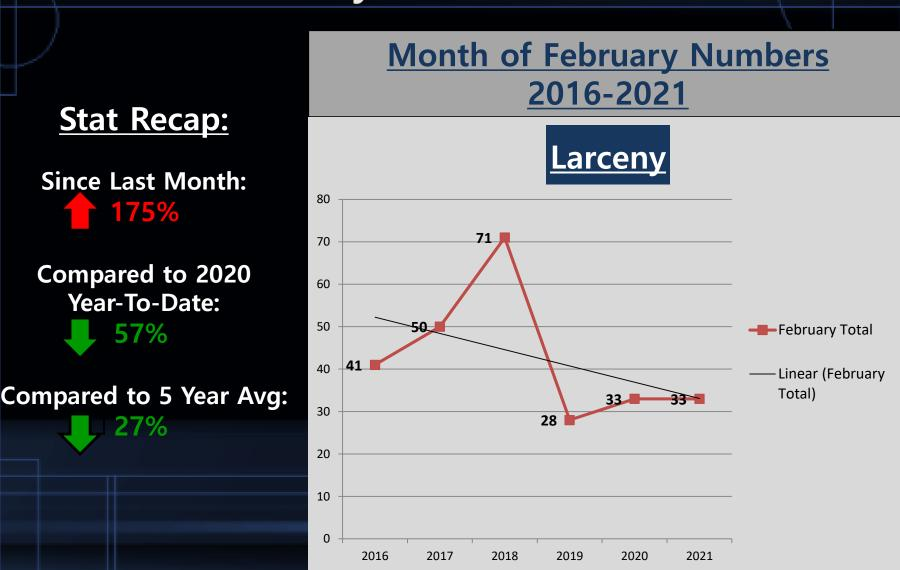
#### A Closer Look: Crimes Against Society with Trendline



#### A Closer Look: Burglary with Trendline



#### A Closer Look: Larceny with Trendline



#### A Closer Look: Aggravated Assault with Trendline

