# Pittsfield Police Department CityStat

# November 2021

Produced by the Crime Analysis Unit



# **Total Group A Crime**

	<u>4 Weeks</u>				Ye	ear to Dat	<u>5 Year</u>			
	Oct-2021	Nov-2021	% Change		2020	2021	% Change		Average	% Change
Total Crimes Against Person	38	37	-3%		832	521	-37%		91	-59%
Total Crimes Against Property	88	79	-10%		1,210	802	-34%		144	-45%
Total Crimes Against Society	53	38	-28%		176	240	36%		31	23%
Total Group A Crime	179	154	-14%		2,218	1,563	-30%		266	-42%

### **Crimes Against Person**

		<u>Year to Date</u>				<u>5 Year</u>			
	Oct-2021	Nov-2021	% Change	2020	2021	% Change		Average	% Change
Murder/ Nonnegligent Manslaughter	0	0	In Calc	1	1	0%		0	In Calc
Negligent Manslaughter	0	0	In Calc	0	0	In Calc		0	In Calc
Human Trafficking	0	0	In Calc	0	0	In Calc		0	In Calc
Kidnapping/ Abduction	0	1	In Calc	4	3	-25%		1	0%
Rape	5	3	-40%	27	36	33%		3	0%
Fondling	0	2	In Calc	8	4	-50%		2	0%
Consensual Sex Offenses	1	1	0%	7	19	171%		0	In Calc
Aggravated Assault	14	14	0%	292	235	-20%		22	-36%
Simple Assault	11	8	-27%	368	148	-60%	1	51	- <b>8</b> 4%
Intimidation	7	8	14%	125	75	-40%		12	-33%
Total Crimes Against Person	38	37	-3%	832	521	-37%		91	-59%

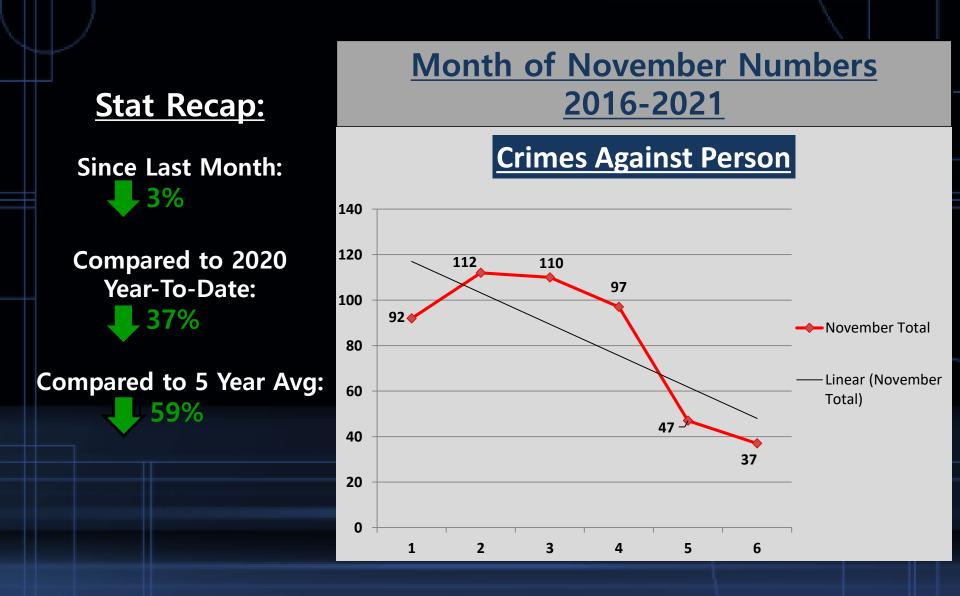
## **Crimes Against Property**

	<u>4 Week</u>				Year to Date					
	Oct-2021	Nov-2021	% Change		2020	2021	% Change		Average	% Change
Arson	0	1	In Calc		6	7	17%		1	0%
Bribery	0	0	In Calc		0	1	In Calc		0	In Calc
Burglary (B&E)	14	9	-36%		246	160	-35%		38	-76%
<b>Counterfeiting/Forgery</b>	3	5	67%		33	19	-42%		6	-17%
Vandalism	20	20	0%		374	227	<b>-39</b> %		33	<b>-39</b> %
Embezzlement	0	0	In Calc		4	1	-75%		1	-100%
Extortion/Blackmail	0	0	In Calc		1	0	-100%		0	In Calc
Fraud Offenses	11	12	<b>9</b> %		153	95	-38%		10	<b>20</b> %
Robbery	4	3	-25%		35	32	- <b>9</b> %		2	<b>50%</b>
Larceny (Total)	30	24	-20%		293	219	-25%		48	-50%
Theft from Building	1	3	200%		43	14	-67%		7	-57%
Theft from Motor Vehicle	7	6	-14%		43	38	-12%		10	-40%
Theft from Person	1	0	-100%		14	1	-93%	1	2	-100%
Shoplifting	3	4	33%		59	49	-17%	(	9	-56%
Larceny- Miscellaneous	18	11	-39%		134	117	-13%		20	-45%
Motor Vehicle Theft	2	4	100%		47	28	-40%		3	33%
Stolen Property Offenses	4	1	-75%		18	13	-28%		3	-67%
Total Crimes Against Property	88	79	-10%		1,210	802	-34%		144	-45%

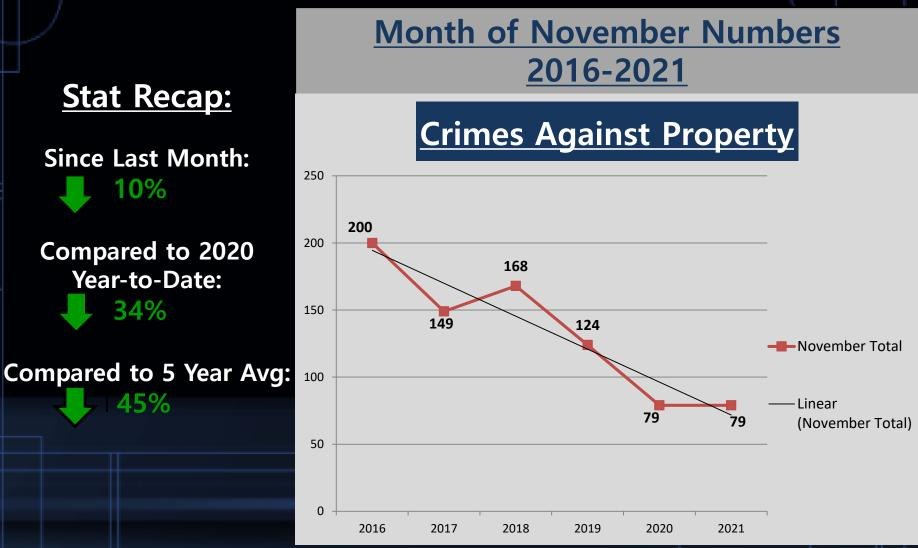
## **Crimes Against Society**

		<u>Year to Date</u>				<u>5 Year</u>			
	Oct-2021	Nov-2021	% Change	2020	2021	% Change		Average	% Change
Animal Cruelty	0	0	In Calc	2	1	-50%		0	In Calc
Drug/Narcotic Offenses	30	12	-60%	102	126	24%		15	-20%
Gambling Offenses	0	0	In Calc	0	0	In Calc		0	In Calc
Prostitution Offenses	0	0	In Calc	0	0	In Calc		2	-100%
Weapon Law Violations	23	26	13%	72	113	57%		14	<b>86</b> %
Total Crimes Against Society	53	38	-28%	176	240	36%		31	23%

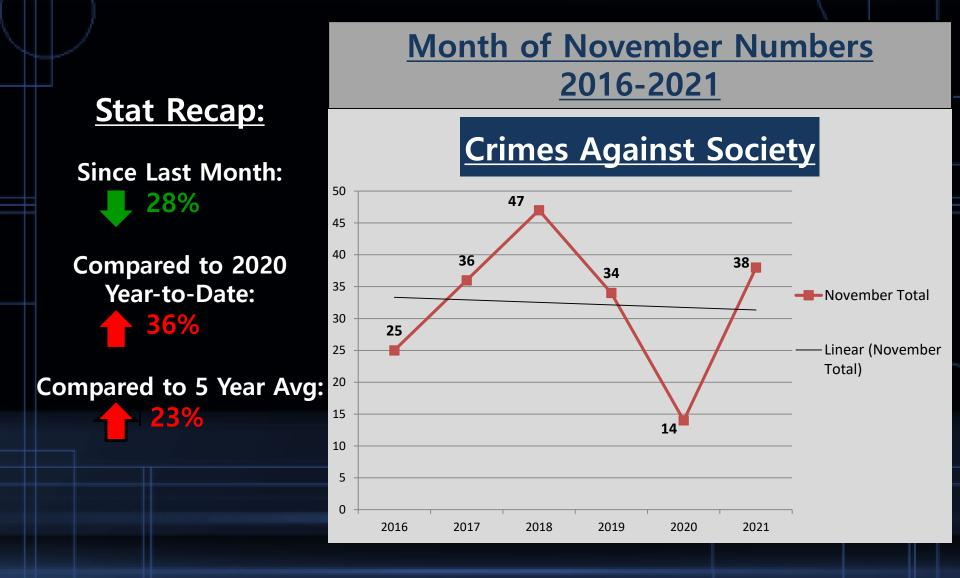
#### A Closer Look: Crimes Against Person with Trendline



### A Closer Look: **Crimes Against Property with Trendline**



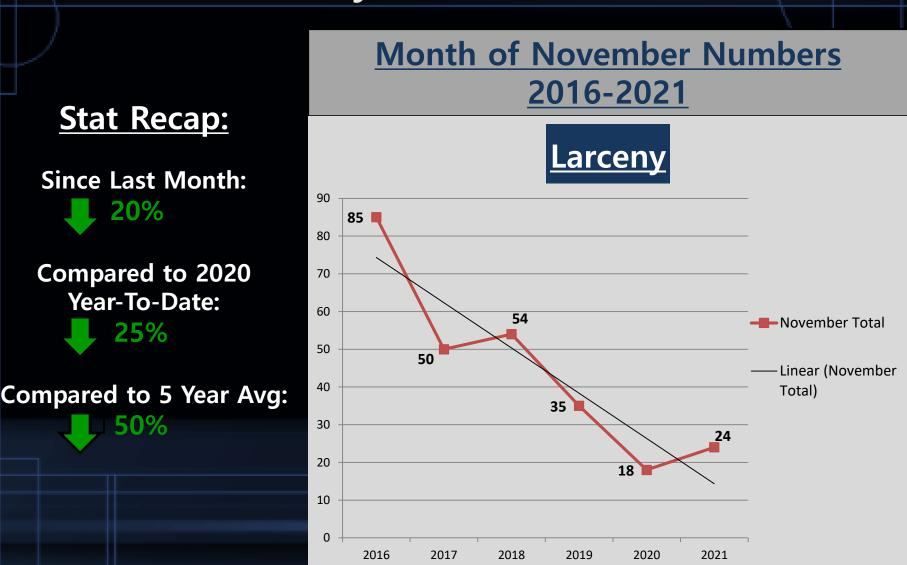
#### A Closer Look: Crimes Against Society with Trendline



#### A Closer Look: Burglary with Trendline



#### A Closer Look: Larceny with Trendline



#### A Closer Look: Aggravated Assault with Trendline

