# Pittsfield Police Department CityStat

# September 2021

Produced by the Crime Analysis Unit



# **Total Group A Crime**

	<u>4 Weeks</u>				Ye	ear to Dat	<u>5 Year</u>			
	Aug-2021	Sep-2021	% Change		2020	2021	% Change		Average	% Change
Total Crimes Against Person	56	55	-2%		729	446	-39%		106	-48%
Total Crimes Against Property	104	100	-4%		1,029	635	-38%		187	-47%
Total Crimes Against Society	12	35	<b>192</b> %		135	149	10%		17	106%
Total Group A Crime	172	190	15%		1,893	1,230	-35%		310	-39%

#### **Crimes Against Person**

		<u>Year to Date</u>				<u>5 Year</u>			
	Aug-2021	Sep-2021	% Change	2020	2021	% Change		Average	% Change
Murder/ Nonnegligent Manslaughter	0	0	In Calc	0	1	In Calc		0	In Calc
Negligent Manslaughter	0	0	In Calc	0	0	In Calc		0	In Calc
Human Trafficking	0	0	In Calc	0	0	In Calc		0	In Calc
Kidnapping/ Abduction	0	0	In Calc	2	2	0%		1	-100%
Rape	4	3	-25%	20	28	<b>40</b> %		3	0%
Fondling	0	0	In Calc	7	2	-71%		1	-100%
Consensual Sex Offenses	2	2	0%	4	17	325%		2	0%
Aggravated Assault	21	25	<b>19</b> %	242	207	-14%		28	-11%
Simple Assault	20	17	-15%	343	129	-62%		54	-69%
Intimidation	9	8	-11%	111	60	-46%		17	-53%
Total Crimes Against Person	56	55	-2%	729	446	-39%		106	-48%

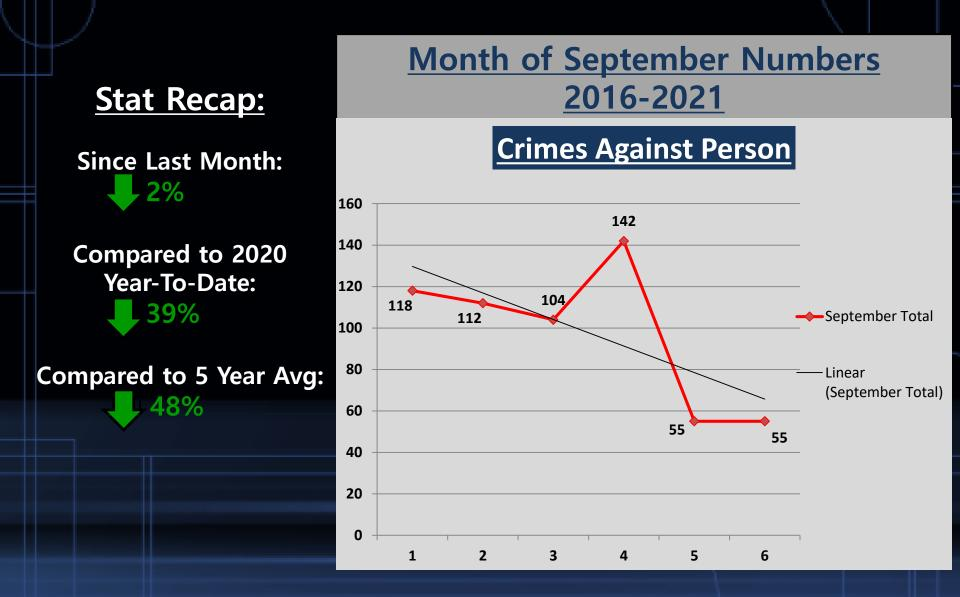
## **Crimes Against Property**

	<u>4 Week</u>				Year to Date					
	Aug-2021	Sep-2021	% Change		2020	2021	% Change		Average	% Change
Arson	2	2	0%		4	6	<b>50%</b>		1	100%
Bribery	1	0	-100%		0	1	In Calc		0	In Calc
Burglary (B&E)	29	18	-38%		197	137	-30%		47	-62%
<b>Counterfeiting/Forgery</b>	1	2	100%		26	11	-58%		4	-50%
Vandalism	32	28	-13%		337	187	-45%		40	<b>-30</b> %
Embezzlement	0	0	In Calc		3	1	-67%		1	-100%
Extortion/Blackmail	0	0	In Calc		1	0	-100%		0	In Calc
Fraud Offenses	11	13	<b>18</b> %		136	72	-47%		11	<b>18</b> %
Robbery	3	2	-33%		28	25	-11%		5	-60%
Larceny (Total)	21	31	<b>48</b> %		245	165	-33%		67	-54%
Theft from Building	2	4	100%		40	10	-75%		8	-50%
Theft from Motor Vehicle	3	8	167%		32	25	-22%		13	-38%
Theft from Person	0	0	In Calc		13	0	-100%	1	1	-100%
Shoplifting	2	6	200%		50	42	-16%	(	12	-50%
Larceny- Miscellaneous	14	13	-7%		110	88	-20%		32	-59%
Motor Vehicle Theft	4	2	-50%		41	22	-46%		6	-67%
Stolen Property Offenses	0	2	In Calc		11	8	-27%		4	-50%
Total Crimes Against Property	104	100	-4%		1,029	635	-38%		187	-47%

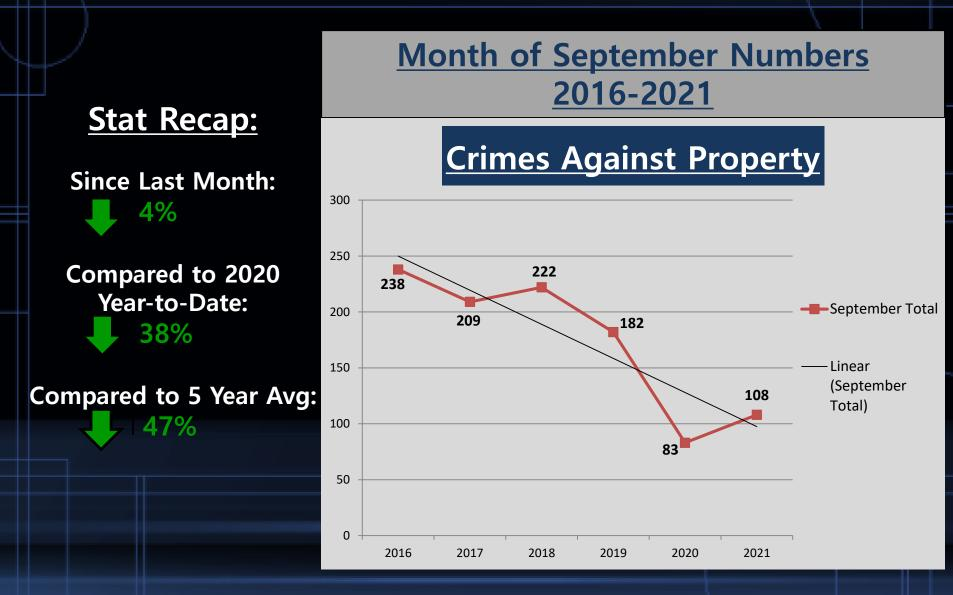
## **Crimes Against Society**

	<u>4 Week</u>			<u>Year to Date</u>				<u>5 Year</u>		
	Aug-2021	Sep-2021	% Change	2020	2021	% Change		Average	% Change	
Animal Cruelty	0	0	In Calc	2	1	-50%		0	In Calc	
Drug/Narcotic Offenses	6	21	250%	86	84	-2%		10	110%	
Gambling Offenses	0	0	In Calc	0	0	In Calc		0	In Calc	
Prostitution Offenses	0	0	In Calc	0	0	In Calc		0	In Calc	
Weapon Law Violations	6	14	133%	47	64	36%		7	100%	
Total Crimes Against Society	12	35	<b>192</b> %	135	149	10%		17	106%	

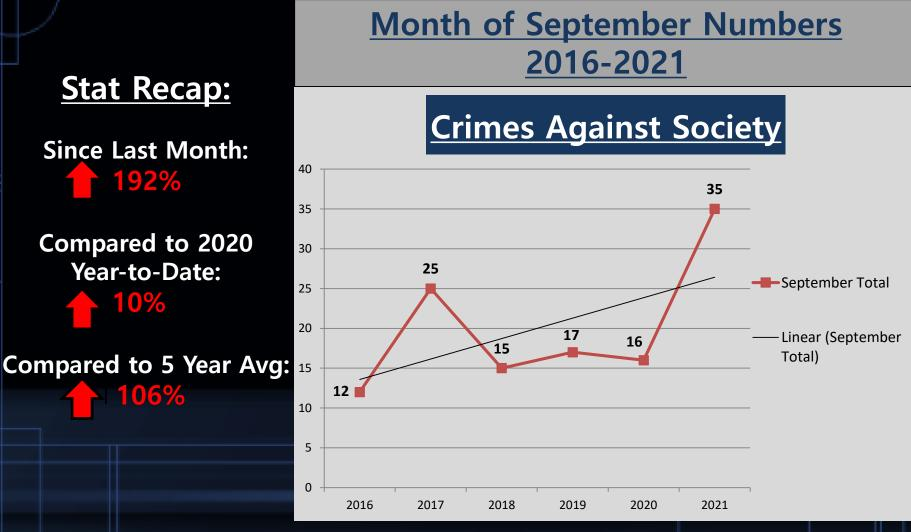
#### A Closer Look: Crimes Against Person with Trendline



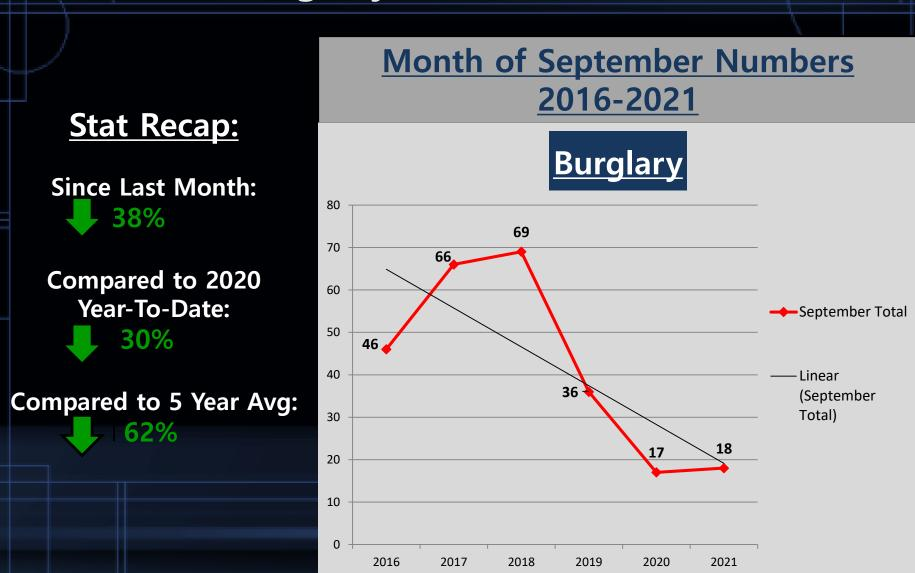
#### A Closer Look: Crimes Against Property with Trendline



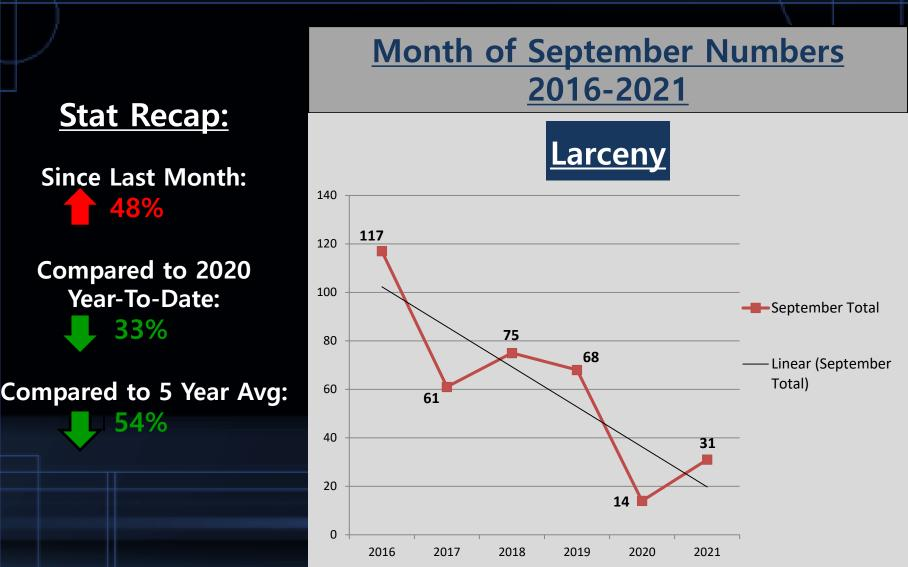
#### A Closer Look: **Crimes Against Society with Trendline**



#### A Closer Look: Burglary with Trendline



#### A Closer Look: Larceny with Trendline



#### A Closer Look: **Aggravated Assault with Trendline**

